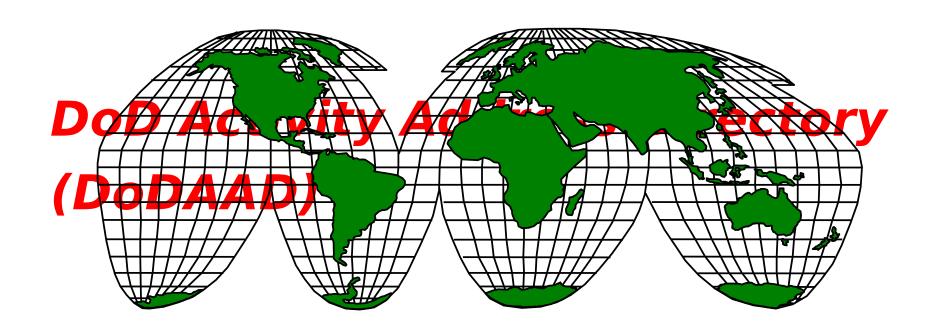


DLA Logistics Management Standards (formerly DLMSO)



Module 8



DLMS Training Catalog

- **Module 1 Introduction to the DLMS**
- Module 2 Electronic Data Interchange (EDI) Basics and ASC X12 EDI Definitions and Concepts
- **Module 3 DLMS Functionality & Transaction Life-Cycle**
- **Module 4 DLMS Transaction Supplement Content**
- Module 4F DLMS Functional Financial Transaction Life-Cycle
- **Module 5 IUID & RFID Emerging Technologies**
- Module 6 Creating/Reengineering DOD Logistics Business Processes
- Module 6A DLMS Configuration Management (stand alone Module)
- **Module 7 Enterprise Interoperability Tools**
- **Module 8 DoD Activity Address Directory (DoDAAD)**



Module 8 Structure

- DoDAAD Definition, Users, and Content
- DoDAAC Structure
- Governance Process
- DoDAAD Architecture
- How to Update and Query the DoDAAD
- Additional References

Module 8



Module 8 Objectives

Students will be able to answer:

- What is the DoDAAD?
- What is the Structure of a DoDAAC?
- What are the four TACs and how are they used?
- What is DAASINQ (viewing a DoDAAC)?
- How to edit a DoDAAC?
- How to delete and/or create a new DoDAAC?
- What is the Governance Structure?



What is the DoDAAD?

- DoDAAD is the master database that contains the names & addresses and other data about activities that is needed by business systems.
- The DoD Activity Address Code (a 6 position code) is the key to accessing the information in the DoDAAD.
- The DoDAAD used throughout the federal supply system to requisition, ship and bill for material.
- Each Service/Agency has a Central Service Point (CSP) authorized to add, change, or delete DoDAACs for their

narticular Sarvico/Agoncy



Who uses the DoDAAD?

- The address data is used for shipping, billing and identification purposes by Military Services, Federal Agencies and civil agencies.
- Some business application systems requiring DoDAAD data to support their business processes include (but not limited to): supply chain, material management, distribution, transportation, maintenance, financial, and acquisition systems.
- All DoD, Federal and Commercial shippers, use the DoDAAD for address information

Content

- 100+ data elements related to each DoDAAC
 - Requisitioner, ship-to, and bill-to addresses;
 - Electronic Communications Routing Identifier Code;
 - Break Bulk Point Code; Port of Debarkation Code;
 - Authority Code; CAGE Code; Major Command Code;
 - Points of Contact; etc., etc.
- Basis for determination of:
 - Ship to location for all systems for all shipments from:
 - DoD Shippers
 - Vendor Shippers
 - Federal Agency Shippers
 - Wide Area Work Flow payment information routing
 - The bill paying office for interfund billing
- Basis of Business Partner Number to identify
 Intergovernmental buyers and sellers for



TAC - Type of Address Code

- A DoDAAC may have up to four distinct addresses associated with it in the DoDAAD database. The Type of Address Code differentiates the addresses as follows:
- TAC 1 Ordering activity (this address is mandatory and may also be Ship-to address if no TAC 2 is present and/or the Bill To address if no TAC 3)
- TAC 2 Ship-to Address if different from TAC 1
- TAC 3 Billing Address if different from TAC 1
- TAC 4 Commercial Small Parcel Address if different from TAC 2

Module 8

<u>Moderation Address Code (DoDAAC)</u> Structure

- The DoDAAC is a six-position alphanumeric field that uses all available characters (however the use the letters "O" & "I" is discouraged)
- DoDAACs are structured by Service and Agency Code in accordance with DLM 4000.25-1-M, Appendix 2.2
- All six positions of the DoDAAC are significant
 - DoDAACs beginning with an alpha character belong to a DOD activity or a contractor sponsored by a DoD activity
 - DoDAACs beginning with two numeric characters belong to civil agency activity
 - DoDAACs beginning with numeric followed by an alpha belong to authorized special programs, including state, local or other entity
 - DoDAACs may be structured at a lower level by CSPs for additional meaning, as shown on the DLA Logistics



DoDAAC Authority Code

Authority Code assigned by CSP limits authorized use:

- 00 Requisition, full authority
- 01 Ship-to Only
- 02 Finance, Bill-to Only
- 03 Do Not Ship to
- 04 DLA Disposition Services Only
- **05 Non-Requisition**
- 06 Free Issue
- 07 Administrative



Who can create a DoDAAC?

- Central Service Points (CSPs) are assigned to create and maintain DoDAACs by Service & Agency Code
- Each Military Service/Agency assigns a CSP at the Service/Agency level
- General Services Administration serves as the CSP for all non-DoD Federal agencies except United States Postal Service which assigns it's own
- Non-Federal Agency DoDAACs for authorized special programs (state, local, other) have specific CSPs assigned
- The list of CSPs is on the DLA Logistics Management Standards web site



DoDAAC Usage

- Password to the Federal Supply Systems used to obtain materiel from DoD or federal sources
- Authority Code determines use
- Key to the DoD Activity Address Directory (DoDAAD)
 - Reference repository containing 100+ data elements per DoDAAC
 - Referenced by 100s of supply, transportation, financial and acquisition systems 100s a 1M+ times daily
- Occurs at least once in nearly <u>all</u> Logistics Transactions
- First 6 Characters of
 - Every requisition Document Number
 - Every Contract Number
- Last 6 characters of DoD Business Partner Number (BPN)
 - Basis for identifying DoD Buying and Selling activities

DoDAAC/DoDAAD Gee Wiz Metrics

- Critical reference repository for over 50 years
- 300K active DoDAACs
- 150K are Federal Agency and Contractor DoDAACs
- 900K activity addresses

accoccoc daily

- 40 central service points (CSPs) control data content
- 9K data maintenance actions monthly
- 100s of Component business systems rely on it
- 1M+ Component application system

DoDAAD - Governance

- **DLA Logistics Management Standards DoDAAD** System Administrator ensures the DoDAAD meets user requirements by:
 - Chairing the DoDAAD Process Review Committee (PRC)
 - Coordinating DLMS DoDAAC Changes
 - Publishing DoDAAD procedures in DLM 4000.25-M
- **DAAS** is the responsible for ensuring 24x7 **DoDAAD** availability by:
 - Maintaining the hardware, software & authoritative database
 - Controlling access to DoDAAD and data distribution
 - Implementing functional requirements/approved changes
 - Providing help desk services and operation procedures

14

DODAAD - Governance Continued

- Central Service Points (CSPs) are the authoritative sources for data contained in the DoDAAD and rensure the accuracy and currency of their data by:
 - Complying with DLM 4000.25-M DoDAAD procedures
 - Establishing supporting Component policies/processes
 - Participating in the DoDAAD Process Review Committee
 - Maintaining close relationships with their customers
 - Establishing & overseeing DoDAAD monitors as



DoDAAD Environment

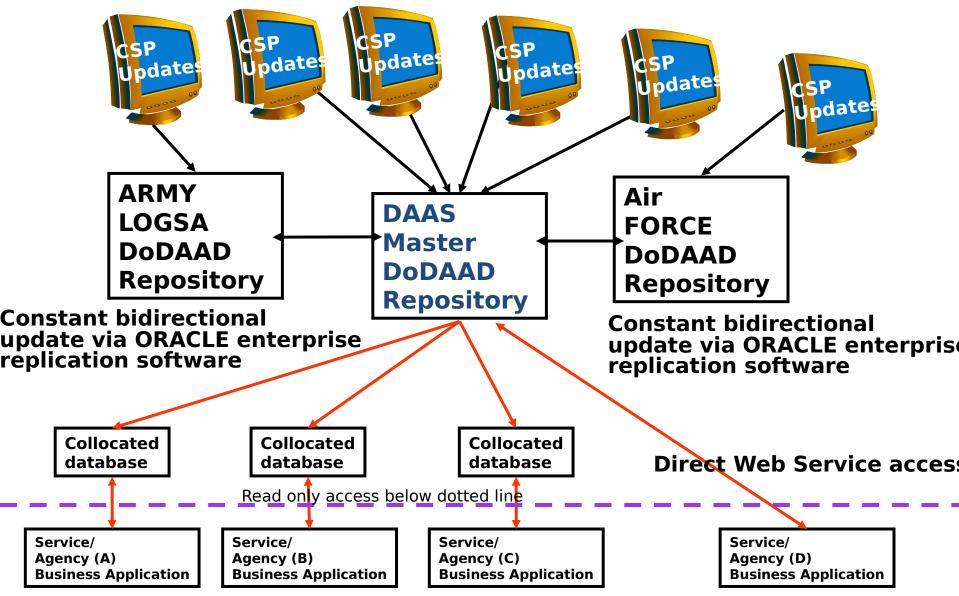
- The DoDAAD uses an Oracle database running 24/7 at DAAS allowing for realtime data maintenance actions, application system data access, and web based queries
- Strict database maintenance and access controls are applied by DAAS
- DoDAAD database available to applications via:
 - Automatic database-to-database replication process maintaining constant synchronization of the DAAS authoritative database and all copies

Module 8

Web Service to access authoritative database



DoDAAD Architecture



Module 8

DoDAAD - Adding a new DoDAAC

 After Login, the first screen prompts for a DoDAAC. If an existing DoDAAC is entered, you will be presented an update screen. If a non-existing DoDAAC is entered, you will be presented with a add screen.



Bodaad - Adding Dodaac (cont.)

- Basic information required to create a DoDAAD is DoDAAC, COMMRI, and TAC 1 address.
- To speed up the creation process, TAC information may be copied from another DoDAAD





DODAAD - "Copy To"

- There are multiple methods to copy information:
 - To copy from a TAC address from

P	OC Information	an and
POC:	Phone:	
Email:		
Check here to copy all 1	TACS from DoDAAC View TACS	
Check here to copy TA	C 1 from DoDAAC Sc0405 View TAC1	

 To copy a TAC address from within the same DODAAD, click the red

Check here to copy TAC2 from DoDAAC View TAC2			
●Click here to copy current TAC1 to TAC2			



DODAAD - Modify

- To modify an existing DODAAC, you simply start by entering the specific DODAAC (6 positions) & click submit
- After you have changed the record, click the "Save" button to write your changes back to the





DODAAD - Delete function

- The Delete function is similar to the Modify function. Fill in an existing DODAAC and click submit to retrieve the record
- Tab to the "DEL" field and enter the Julian date of when the delete should occur (e.g., 2007213)

TAC1 Information		
* Line1	INTEGRATED CUSTO MICO MPO NENTS	EFF: 2004042
Line2:	4616 E DUPONT ROAD SUITEN	DEL: 2005321

ODAAD - Future Effective Dates

 The DODAAD also supports future effective dates. If the change should not be applied immediately, enter the Julian date of when the change event should occur (e.g., 2007213) and the change will wait in a pending state until the date occurs

	TAC1 Information	
* Line1	INTEGRATED CUSTO MICO MPO NENTS	EFF: 2004042
Line2:	4616 E DUPONT ROAD SUITEN	DEL: 2005321

ODAAD - Free Form function

Sometimes the goal is to enter something other than an address (i.e. telephone numbers for deployed ships, 'CALL NOLSC', etc.). The "Free Form" indicator will bypass the City/State/Zip code edits to allow message data to be

Check here to copy all TACs from DoDAAC

Check here to copy TAC1 from DoDAAC

Check here to copy TAC1 from DoDAAC

Check here for FREE FORM



DoDAAD - Authority Code

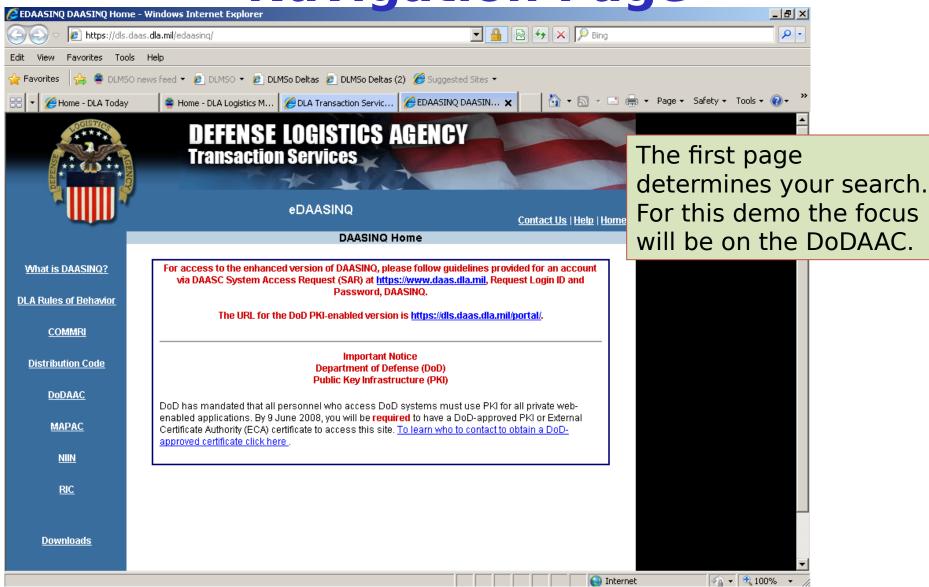
The Authority code controls how the DoDAAD can be used. A dropdown list provides the allowable options. If nothing is selected, the use will default to "00 - Requisition"

- 00 Requisition
- 01 Ship-To Only
- 02 Bill-To Only
- 03 Do Not Ship-To
- 04 DRMS Only
- 05 Non-Requisition
- 06 Free Issue
- 07 Administration

DoDAAC Information				
* DoDAAC: SC0123	Status COMMRI:	SPLC:		
uic:	Billing COMMRI:	RIC:		
Authority Code: Administrative - 07		Creation Date:		
ALOC: —Selectore				



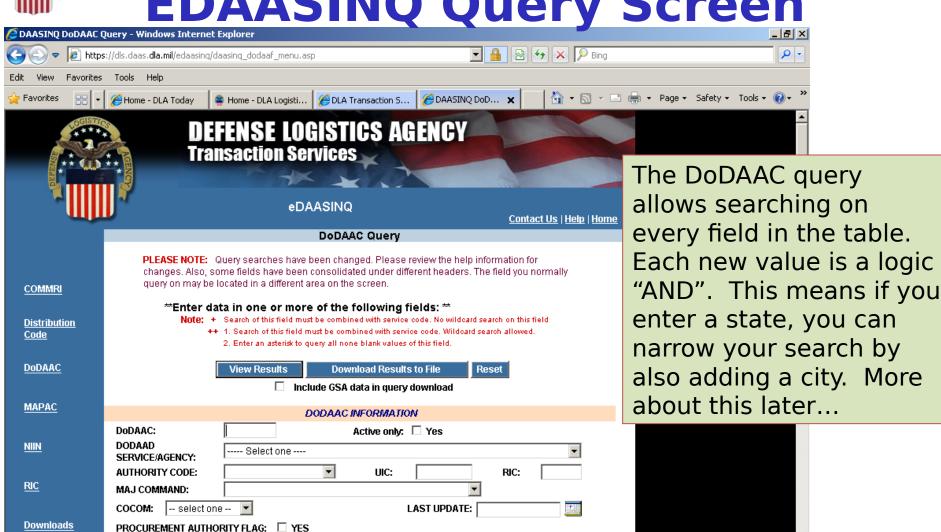
Navigation Page



ENTERPRISE IDENTIFIER FLAG: Tyes



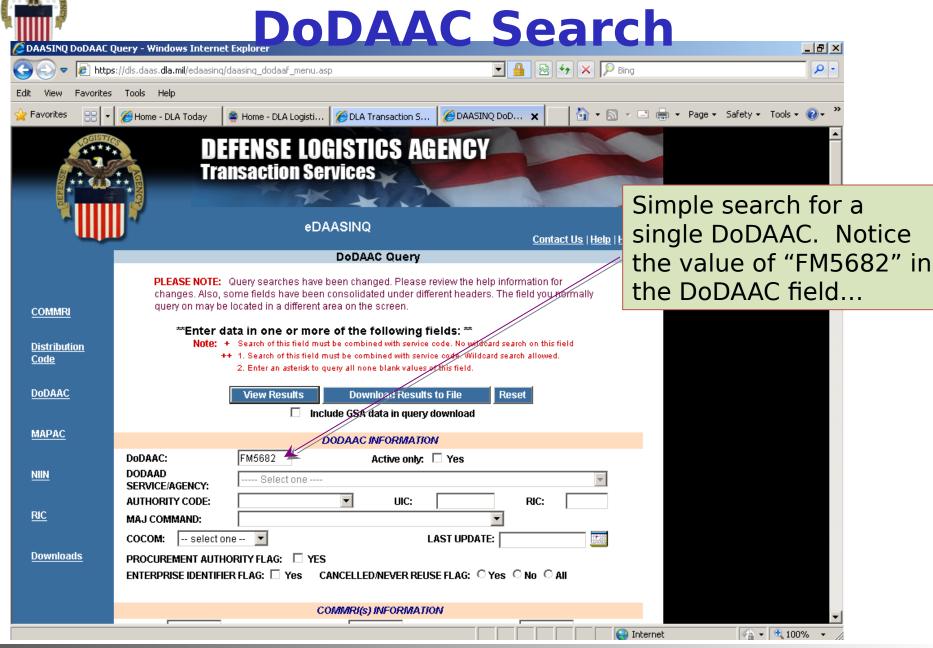
EDAASINQ Query Screen



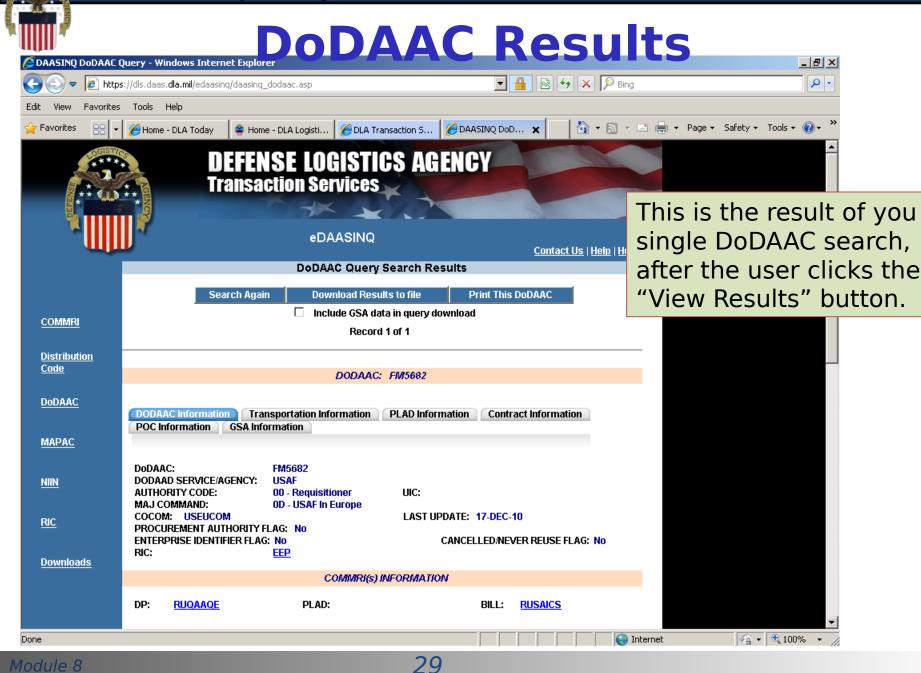
√a ▼ □ 100% ▼ //

CANCELLED/NEVER REUSE FLAG: O Yes O No O All

COMMRI(s) INFORMATION

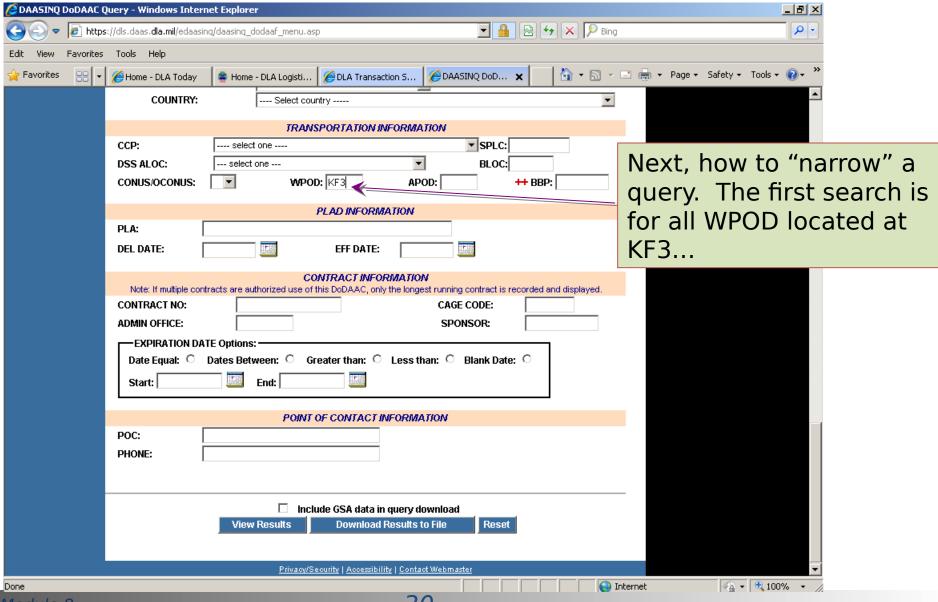


28



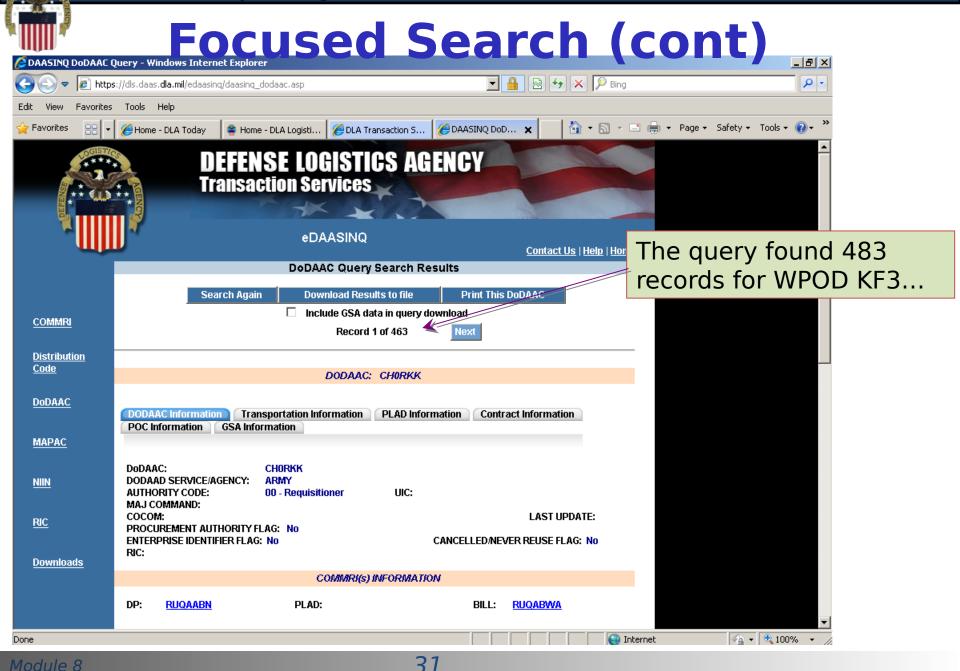


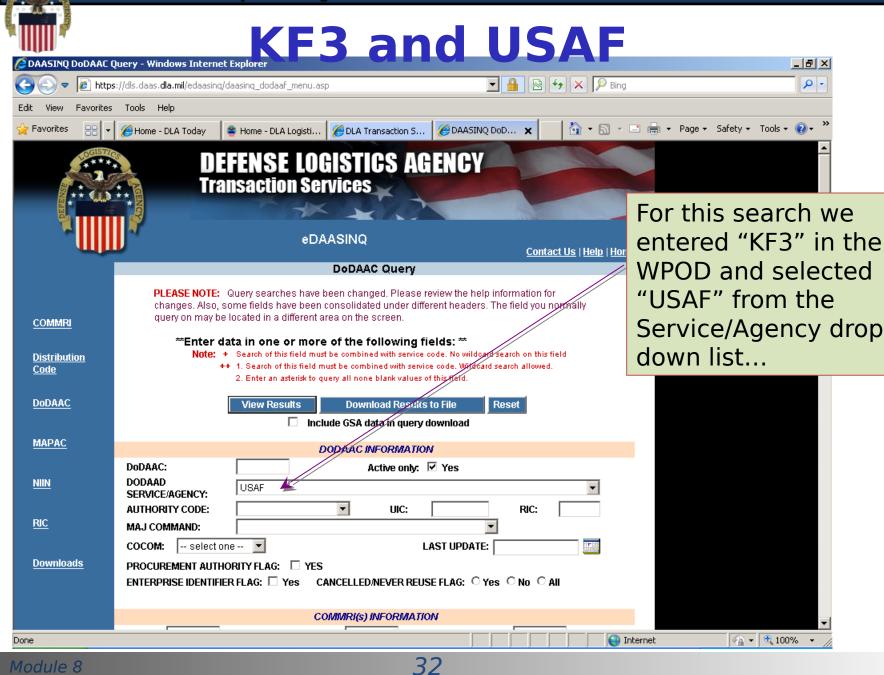
Focused Search

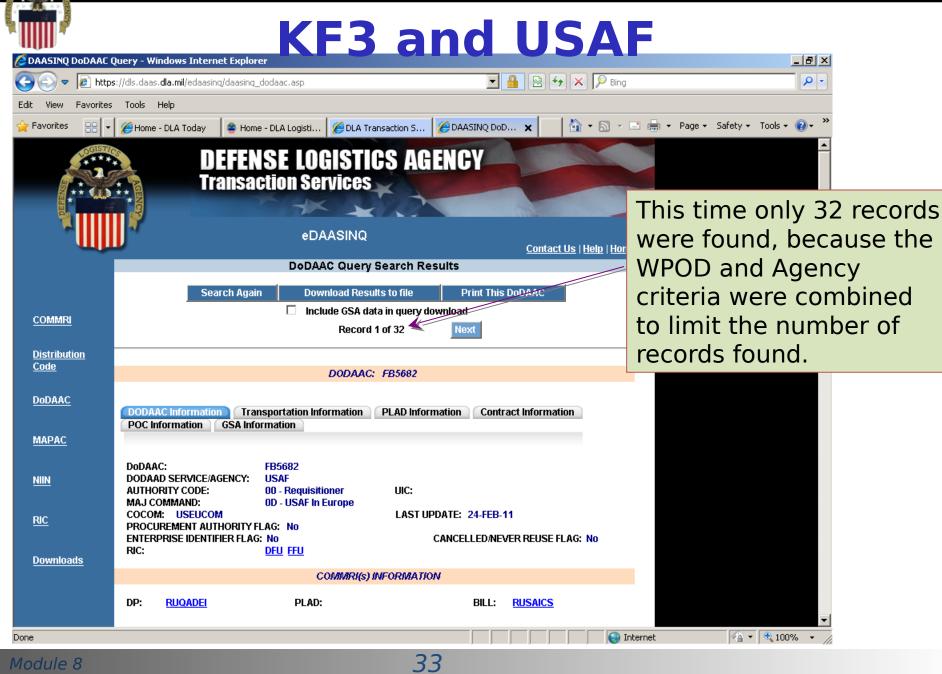


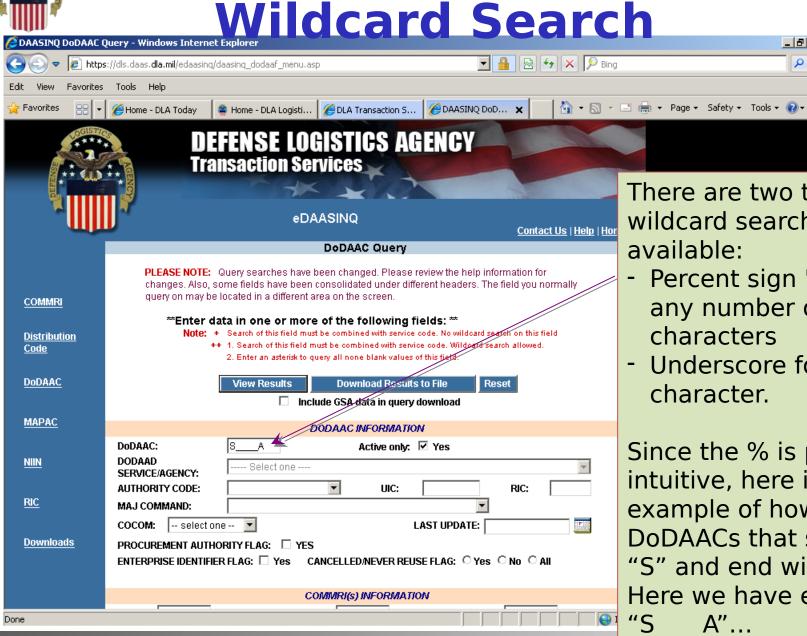
Module 8

30









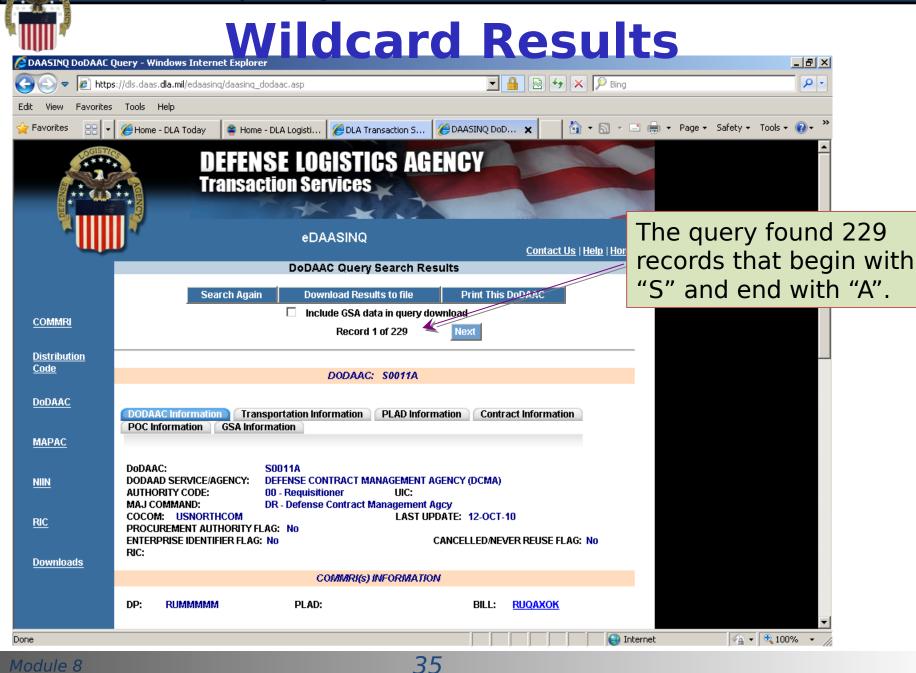
There are two types of wildcard searches available:

_ B ×

0 -

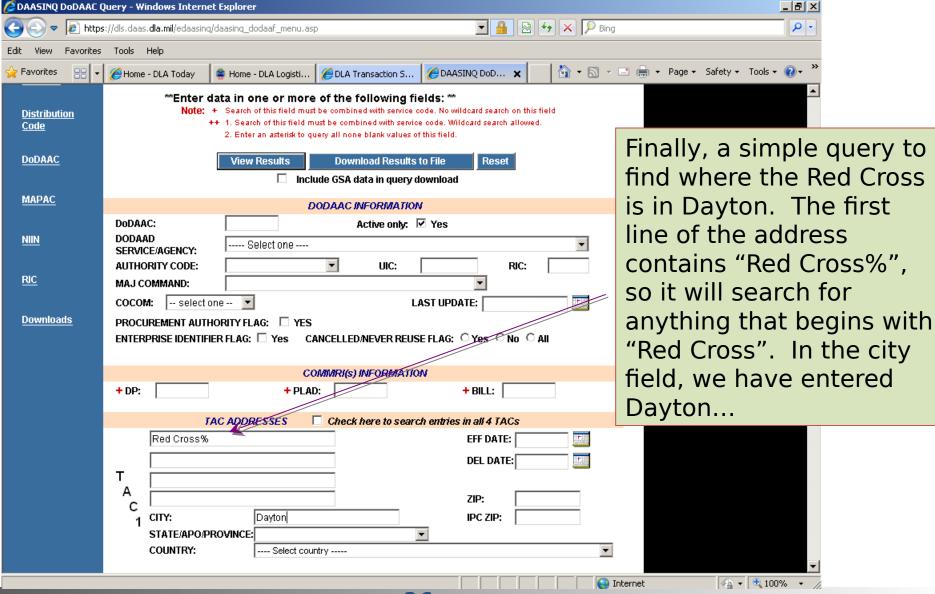
- Percent sign '%' is for any number of characters
- Underscore for a single character.

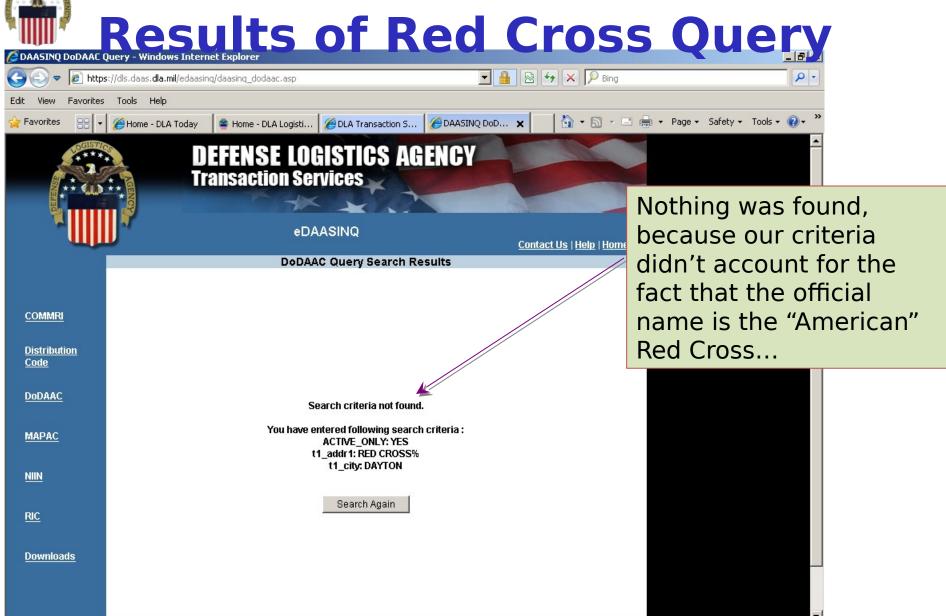
Since the % is pretty intuitive, here is an example of how to find DoDAACs that start with "S" and end with "A". Here we have entered





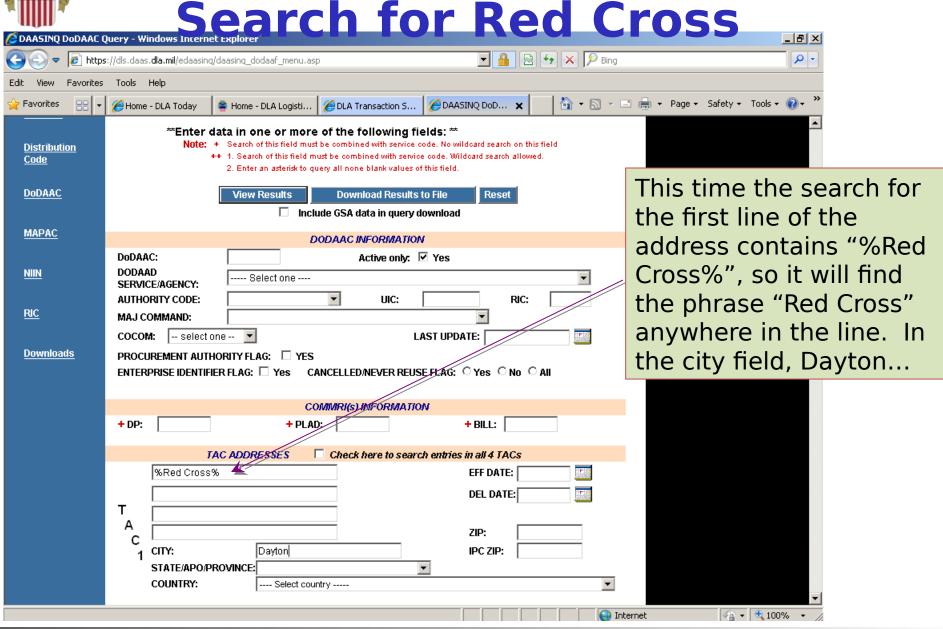
Search for Red Cross





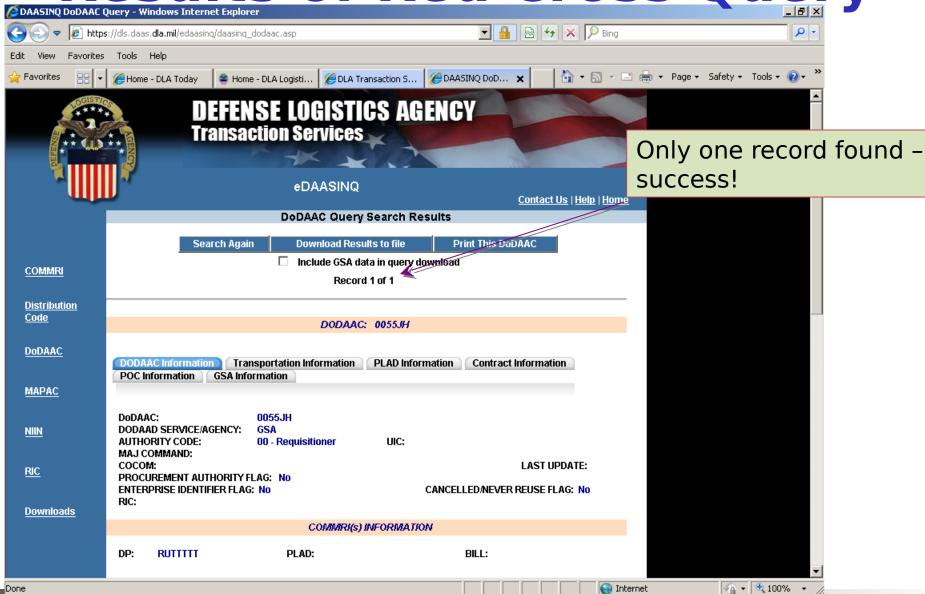
Internet

√a - 100% - /a



Module 8

Results of Red Cross Query



39

Learn More About The DoDAAD

- DoDAAD Procedures: DLM 4000.25-M, Volume 6, Chapter 2
- DoDAAD Training: Website DLMS Training Module
 8
- DLA Logistics Management Standards Support POCs:

Mr. Robert (Bob) Hammond (703) 767-2117/DSN 427-2117

Robert.Hammond@dla.mil

Mr. Dale Yeakel (703) 767-8632/DSN 427-8632

Dale Yeakel ctr@dla.mil

Mr. Larry Tanner (614) 310-6059 Larry.Tanner.ctr@dla.mil



DoDAAD Links

DoDAAD Updates (account required):

https://www2.transactionservices.dla.mil/portal/portal.asp

eDAASINQ (enhanced query - account required):

https://www2.transactionservices.dla.mil/portal/portal.asp

DAASINQ (query):

https://www.transactionservices.dla.mil/daasing

DoDAAD PRC:

http://www.dla.mil/j-6/dlmso/Programs/Committees/DoDAA D/dodaad.asp

Current Manual:

http://www.dla.mil/j-6/dlmso/elibrary/manuals/dlm/dlm_pubs.asp#V6

SOP: https://www.dla.mil/j-6/dlmso/CertAccess/eLibrary/Documents/DODAAD/DoDAAD_System_SOP.pd



Module 7 Quiz

Question 1: The DODAAC is used for:

- a) Obtaining material from the federal supply system
- b) Specific purposes depending on DoDAAC Authority Code
- c) Assignment of the appropriate address for a particular situation (e.g., shipping, billing)
- d) All of the above

Question 2: The DODAAD only contains Military address information?

- e) True
- f) False

Question 3: DLA Logistics Management Standards office is the:

- g) System Administrator of the DODAAD
- h) Chairs the DoDAAD PRC developing procedures & system requirements
- i) Both of the above
- j) None of the above

Question 4: DAAS maintains:

- a) The hardware, software & authoritative DODAAD database
- b) 24/7 Control of the access and distribution of DODAAD data
- c) Both of the above
- Module 8 d) None of the above



End of Module 8